



UNICOcoder® MP

Singlejet consumption meter with M-Bus interface EN 13757-2 for cold water up to 30°C DN 15, 20

Our strength: Your benefit

- Mechanical roller register with 1-litreresolution:
 - Efficient consumption monitoring in energy data management
- Transfer of the effective meter reading:
 No data loss and guaranteed security
 of the billing data
- Register without batteries: No service life restriction
- Robust, high grade wear resistant materials:

Excellent measuring stability and reliability

Measurement of low flow rates:
 Increased cost effectiveness

Application

- Residential consumption monitoring of water consumption within an entire building
- Water meter with M-Bus data communication

Options

- M-Bus peripheral devices
- NPSM threaded connection

Features

- Singlejet dry-dial meter with magnetic coupling
- 8 dial resolution with 3 comma place
- Register can be turned for best readout position
- Maximum operating pressure PN 16 bar
- Maximum operating temperature 30°C
- Horizontal or vertical installation
- High grade wear resistant and corrosion proof materials
- Inlet strainer
- Recyclable execution
- C € Conformity according to European Measuring Instruments (MID)
- NSF-61-G certification
- Serial M-Bus-Interface to EN 13757-2 and M-Bus-Protocol EN 13757-3
- Power is provided from the M-Bus central
- Connecting cable, standard length 1,5m

GWFcoder®-Technology

The 2nd generation

The well-established GWFcoder®-system reads the absolute mechanical register value precisely and reliably and provides the data through standardized interfaces. The number wheels with three various long, asymmetrically arranged slots are being scanned through light pipes which are connected to five light emitting diodes (LED). Thus, the exact position of each number wheel can be detected and the encoded absolute register read can be transmitted as part of the M-Bus protocol. This functioning principle is patented by GWF. The GWFcoder®-interface provides an incomparably higher level of information compared to meters with pulse output.

GWF enhanced the reliable technology in its 2^{nd} generation, so that 8 instead of 5 number wheels are being scanned and therefore a resolution of 1 liter is possible.

Documentation: HRE-CH - EPe10125

Installation

Pipeline:

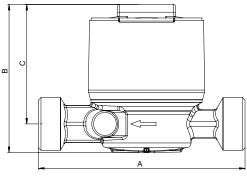
horizontal

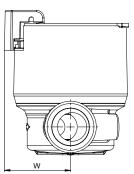
vertical

Meter head:

upwards sideways $\begin{array}{c} \uparrow \\ \leftarrow \rightarrow \end{array}$

Dimension Diagram





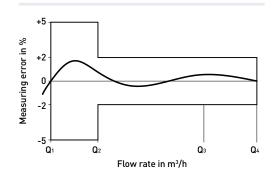
Technical Data

Nominal diameter	DN	mm	15	15	20	20	20
Nominal pressure	PN	bar	16	16	16	16	16
Connection thread on meter	GB	Inch	3/4	3/4	1	1	1
Connection thread on coupling	R	Inch	1/2	1/2	3/4	3/4	3/4
Nominal flow rate	Q ₃	m³/h	2,5	2,5	2,5	2,5	4
Maximum flow rate	Q ₄	m³/h	3,125	3,125	3,125	3,125	5
Partial limit horizontal ±2%	Q _{2h}	l/h	50	50	50	50	80
Partial limit vertical ±2%	Q _{2v}	l/h	100	100	100	100	160
Minimum flow rate horizontal ±5%	Q _{1h}	l/h	31,3	31,3	31,3	31,3	50
Minimum flow rate vertical ±5%	Q _{1v}	l/h	62,5	62,5	62,5	62,5	100
Kvs-value		m³/h	3	3	3	3	5
Temperature		max. °C	30	30	30	30	30
Measuring range horizontal			R80	R80	R80	R80	R80
Measuring range vertical			R40	R40	R40	R40	R40

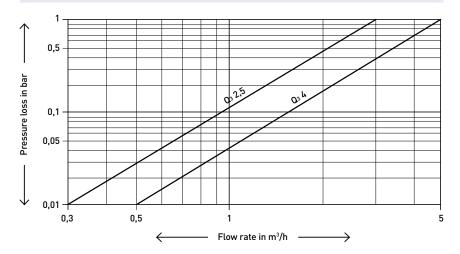
Dimensions and weights							
Length without couplings	Α	mm	110	130	110	130	130
Length with couplings		mm	184	204	202	222	222
Height	В	mm	94	94	94	94	94
Height from pipe centre line	С	mm	76	76	76	76	76
Installation depth from pipe centre line	W	mm	43	43	43	43	43
Weight without couplings		app. g	690	750	720	770	710
Weight with couplings		app. g	830	890	950	1000	940

Permissible ambient temperature UNICOcoder® MP	+5°C to +55°C			
Current consumption	max. 2 M-Bus Loads			
M-Bus-Interface	EN 13757-2			
M-Bus-Protocol	EN 13757-3			
Standard transmission speed	2400 baud (optional 300 baud)			
Cable length	1,5m			
Register protection class	IP67			

Measuring error curve



Typical Head Loss Curve



EPe10123 – 11.03.2015 Subject to modification

